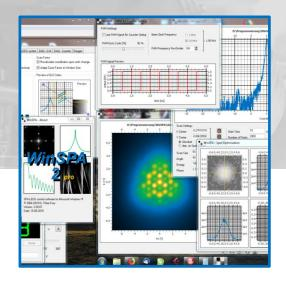
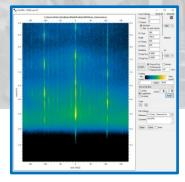
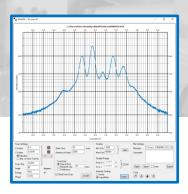
## WinSPA

## SPA-LEED data acquisition software for MS Windows PCs



- 1D & 2D scans
- Energy remote control
- SEM scan
- Reciprocal space maps
- Sample tilt correction
- Spot optimization with >2fps
- External triggering of scans
- Spot tracker
- Customized desktop & colors
- Multiple "parallel" scans
- Pulsed sample heating option
- Open data format NetCDF
- Import of Spa4.1d scan files





Since its first release in 2005, WinSPA became the *de facto* standard for SPA-LEED systems at >20 research affiliations.

Optimized for efficient data acquisition workflows by, e.g., self-explaining GUI, multiple scan windows, sample tilt correction, copy & paste of scan coordinates, WinSPA makes SPA-LEED measurements quick and simple.

You can now focus on your science instead of on your setup!

innovation where the surface

website: www.spa-leed.com phone: 01516 - 5406430 fax: 0201 - 85974907 email: contact@spa-leed.com

